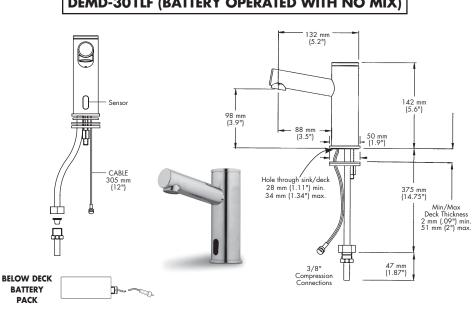
DEMD Series Electronic Lavatory Faucets (Infrared)

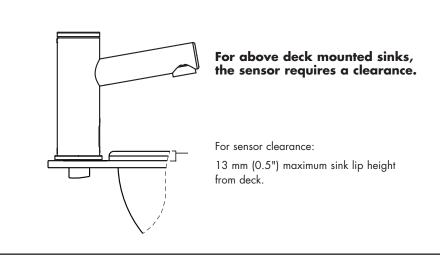




DEMD-301LF (BATTERY OPERATED WITH NO MIX)



SENSOR CLEARANCE



HARDWIRE CONVERSION OF DEMD-300 SERIES

Requires SEPARATE order of either:

One 060958A DEMD plug in power supply, OR output 9VDC

One 060704A hardwire 20VA transformer (120VAC to 24VAC)

One 060974A DEMD converter (24VAC to 9VDC)

Note: Measurements may vary ± 6mm (0.25")

SPECIFICATION: (example)

- Deck mount electronic lavatory faucet with above deck electronics
- Sensor detects user's hand to activate water flow
- 6 1.5V "AA" Batteries (included) Red light indicator blinks when battery is low
- Vandal resistant (wrench flat)
- 0.5 gpm (1.9 L/min) spray outlet

DEMD-301 SERIES

- Electronic faucet for cold or pre-mixed water
- ☐ DEMD-301LF (Chrome)
- ☐ DEMD-301LF-NS (Nickel Stainless)

OPERATION

Sensing Range:

- Factory set to $8.0" \pm 1.5"$ (200 mm ± 40 mm) Adjustable from 3.15" to 11.8" (80 mm to
- 300 mm) with optional remote control

Maximum Run Time:

90 seconds, adjustable with remote control

OPTIONAL ACCESSORIES (Order Separately)

☐ 060967A

Remote Control (Optional) – allows adjustment of sensor range, maximum run time, delayed close time, temporary shutoff for cleaning and factory settings reset

☐ 060585A

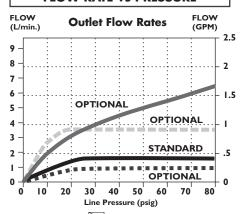
Optional 4" coverplate (for Chrome finish models only)

☐ 063256A (Chrome Only)

0.35 gpm (1.32 L/min) spray outlet

☐ 061118A (Chrome)
☐ 061118ANS (Nickel Stainless)
• Optional 1.5 gpm (5.7 L/min)
Careguard® laminar outlet

FLOW RATE vs PRESSURE



Approvals:

IAPMO certified

Complies to ASME A112.18.1/CSA B125.1

Indicates compliance to ICC/ANSI A117.1

Verified compliant with 0.25% weighted average Pb content regulations

(Contact Delta Representative for State and/or Local



SPECIFICATION: (example)

- Deck mount electronic lavatory faucet with above deck electronics Sensor detects user's hand to activate
- water flow
- 6 1.5V "AA" Batteries (included)
 Red light indicator blinks when battery is low
- Vandal resistant (wrench flat)
- 0.5 gpm (1.9 L/min) spray outlet

DEMD-311 SERIES

- Electronic faucet with mixer to adjust
- ☐ DEMD-311LF (Chrome)
- ☐ DEMD-311LF-NS (Nickel Stainless)

OPERATION

Sensing Range:

- Factory set to $8.0" \pm 1.5"$ (200 mm ± 40 mm)
- Adjustable from 3.15" to 11.8" (80 mm to 300 mm) with optional remote control

Maximum Run Time:

90 seconds, adjustable with remote control

OPTIONAL ACCESSORIES (Order Separately)

☐ 060967A

 Remote Control (Optional) – allows adjustment of sensor range, maximum run time, delayed close time, temporary shutoff for cleaning and factory settings reset

□ 060585A

Optional 4" coverplate (for Chrome finish models only)

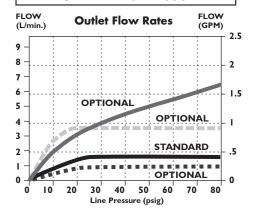
☐ 063256A (Chrome Only)

0.35 gpm (1.32 L/min) spray outlet

060961A (Chrome)
060961ANS (Nickel Stainless)
• Optional 1.0 gpm (3.8 L/min) aerator

☐ 061118A (Chrome)
☐ 061118ANS (Nickel Stainless)
• Optional 1.5 gpm (5.7 L/min)
Careguard® laminar outlet

FLOW RATE vs PRESSURE



Approvals: 🔊



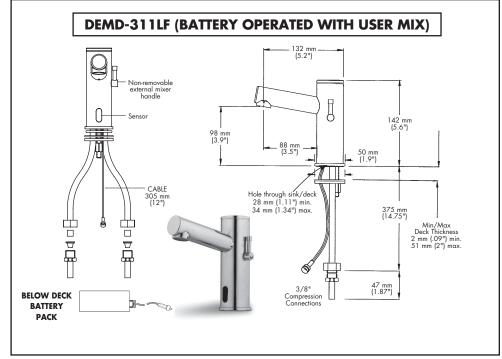
- Complies to ASME A112.18.1/CSA B125.1
- Indicates compliance to ICC/ANSI A117.1

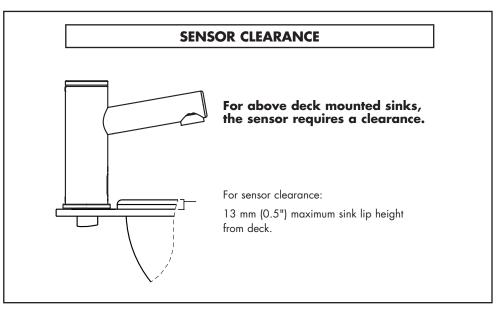
Verified compliant with 0.25% weighted average Pb content regulations

(Contact Delta Representative for State and/or Local Approvals.)

HDF® COMMERCIAL

DEMD Series Electronic Lavatory Faucets (Infrared)





HARDWIRE CONVERSION OF DEMD-300 SERIES

Requires SEPARATE order of either:

One 060958A DEMD plug in power supply, **OR** output 9VDC



One 060704A hardwire 20VA transformer (120VAC to 24VAC)

One 060974A DEMD converter (24VAC to 9VDC)

Note: Measurements may vary ± 6mm (0.25")